
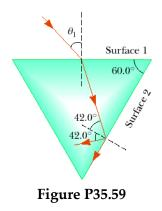
## Ch 35. 빛의 본질과 기하 광학의 법칙

1. How many times will the incident beam shown in Figure P35.8 be reflected by each of the parallel mirrors?

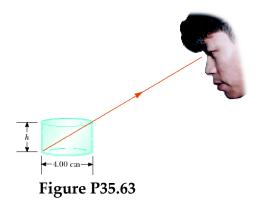


- 2. A ray of light strikes a flat block of glass (n = 1.50) of thickness 2.00 cm at an angle of 30.0° with the normal. Trace the light beam through the glass, and find the angles of incidence and refraction at each surface.
- 3. Three sheets of plastic have unknown indices of refraction. Sheet 1 is placed on top of sheet 2, and a laser beam is directed onto the sheets from above so that it strikes the interface at an angle of 26.5° with the normal. The refracted beam in sheet 2 makes an angle of 31.7° with the normal. The experiment is repeated with sheet 3 on top of sheet 2, and, with the same angle of incidence, the refracted beam makes an angle of 36.7° with the normal. If the experiment is repeated again with sheet 1 on top of sheet 3, what is the expected angle of refraction in sheet 3? Assume the same angle of incidence.

4. The light beam in Figure P35.59 strikes surface 2 at the critical angle. Determine the angle of incidence *θ*<sub>1</sub>.

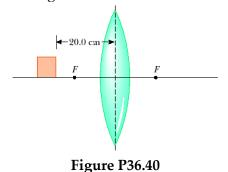


5. A shallow glass dish is 4.00 cm wide at the bottom, as shown in Figure P35.63. When an observer's eye is placed as shown, the observer sees the edge of the bottom of the empty dish. When this dish is filled with water, the observer sees the center of the bottom of the dish. Find the height of the dish.



## Ch.36. 상의 형성

- 1. A concave mirror has a radius of curvature of 60.0 cm. Calculate the image position and magnification of an object placed in front of the mirror at distances of (a) 90.0 cm and (b) 20.0 cm. (c) Draw ray diagrams to obtain the image characteristics in each case
- 2. The left face of a biconvex lens has a radius of curvature of magnitude 12.0 cm, and the right face has a radius of curvature of magnitude 18.0 cm. The index of refraction of the glass is 1.44. (a) Calculate the focal length of the lens. (b) **What If?** Calculate the focal length the lens has after is turned around to interchange the radii of curvature of the two faces.
- 3. Figure P36.40 shows a thin glass (n = 1.50) converging lens for which the radii of curvature are R<sub>1</sub> = 15.0 cm and R<sub>2</sub> = -12.0 cm. To the left of the lens is a cube having a face area of 100 cm<sup>2</sup>. The base of the cube is on the axis of the lens, and the right face is 20.0 cm to the left of the lens. (a) Determine the focal length of the lens. (b) Draw the image of the square face formed by the lens. What type of geometric figure is this? (c) Determine the area of the image.



4. An observer to the right of the mirror–lens combination shown in Figure P36.68 sees two real images that are the same size and in the same location. One image is upright and the other is inverted. Both images are 1.50 times larger than the object. The lens has a focal length of 10.0 cm. The lens and mirror are separated by 40.0 cm. Determine the focal length of the mirror. Do not assume that the figure is drawn to scale.

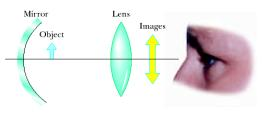


Figure P36.68

5. Two converging lenses having focal lengths of 10.0 cm and 20.0 cm are located 50.0 cm apart, as shown in Figure P36.74. The final image is to be located between the lenses at the position indicated. (a) How far to the left of the first lens should the object be? (b) What is the overall magnification? (c) Is the final image upright or inverted?

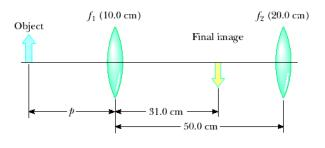


Figure P36.74